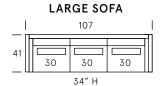
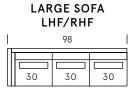
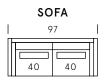


Escape Collection











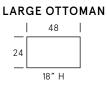














SEAT DEPTH: 24"

SEAT HEIGHT: 18"

ARM HEIGHT: 25"

Standard Features

Kiln-dried hardwood frame. Sinuous spring system. Eco-friendly construction. Seat cushions start with a layer of firm foam, which provides structure, then a layer of medium foam, topped with a layer of soft foam. Encased in a 50/50 down & fibre mix. Feather blend back cushions. Loose seats and loose backs. Available in fabric only. Bench-made in Canada.